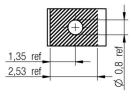
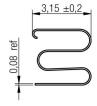
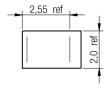
A Dimensions: [mm]





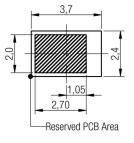






Scale - 5:1

B Recommended land pattern: [mm]



Scale - 5:1

Scale - 5:1

Recommended compression:





D Properties:

| Properties | Value |
|------------|---|
| Material | Copper Beryllium (CuBe) gold-plated(AU) |

E General information:

Storage Temperature: -40°C to 75°C Operating Temperature: -20°C to 70°C

DATE

Projection

Würth Elektronik eiSos GmbH & Co. KG
EMC & Inductive Solutions
Max-Eyth-Str. 1
74638 Waldenburg
Germany
Tel. +49 (0) 79 42 945 - 0
www.we-online.com
eiSos@we-online.com

CHECKED

DESCRIPTION

WE-SECF SMD EMI Contact Finger

Order.- No.

Size: 1730

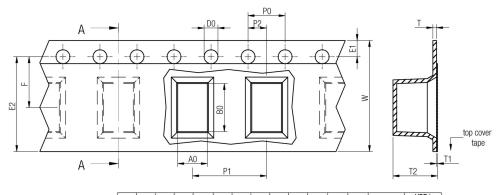
331171302030



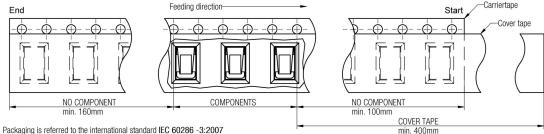
SIZE A4

This electronic component has been designed and developed for usage in general electronic equipment only. This product is not authorized for use in equipment where a higher safety standard and reliability standard and reliability standard and reliability standard and reliability standard is especially required or where a failure of the products are neither designed nor intended for use in areas such as military, aerospace, aviation, nuclear control, submarine, transportation signal, disaster prevention, medical, public information network etc.. Würth Elektronik eSos GmbH & Co KG must be informed about the intent of such usage before the design-in stage. In addition, sufficient reliability evaluation checks for safety must be performed on every electronic component which is used in electrical circuits that require high safety and reliability functions or performance.

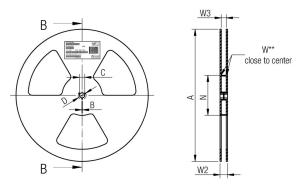
G Packaging Specification: [mm]



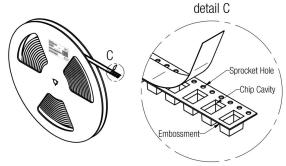
| | | Α0 | В0 | w | P1 | т | T1 | Т2 | D0 | E1 | E2 | F | P0 | P2 | Tape | VPE / packaging unit |
|------|-----------|------|------|-------|-------|-------|------|-------|------|-------|-------|--------|-------|--------|-------------|----------------------------|
| | tolerance | typ. | typ. | ± 0,3 | ± 0,1 | ± 0,1 | max. | typ. | +0,1 | ± 0,1 | min. | ± 0,05 | ± 0,1 | ± 0,05 | | |
| | 0148 | 2,20 | 4,70 | 16,00 | 8,00 | 0,40 | 0,10 | 7,20 | 1,50 | 1,75 | 14,25 | 7,50 | 4,00 | 2,00 | Polystyrene | 1500 |
| | 0320 | 1,60 | 2,85 | 12,00 | 8,00 | 0,30 | 0,10 | 2,50 | 1,50 | 1,75 | 10,25 | 5,50 | 4,00 | 2,00 | Polystyrene | 3500 |
| | 0315 | 1,70 | 3,30 | 12,00 | 8,00 | 0,30 | 0,10 | 2,10 | 1,50 | 1,75 | 10,25 | 5,50 | 4,00 | 2,00 | Polystyrene | 4500 |
| | 0453 | 2,25 | 4,25 | 12,00 | 8,00 | 0,40 | 0,10 | 6,00 | 1,50 | 1,75 | 10,25 | 5,50 | 4,00 | 2,00 | Polystyrene | 1500 |
| | 0557 | 2,20 | 4,90 | 12,00 | 8,00 | 0,40 | 0,10 | 6,30 | 1,50 | 1,75 | 10,25 | 5,50 | 4,00 | 2,00 | Polystyrene | 1500 |
| | 0610 | 3,20 | 6,20 | 16,00 | 12,00 | 0,50 | 0,10 | 10,70 | 1,50 | 1,75 | 14,25 | 7,50 | 4,00 | 2,00 | Polystyrene | 500 |
| _ m | 0825 | 2,10 | 3,20 | 12,00 | 4,00 | 0,40 | 0,10 | 3,20 | 1,50 | 1,75 | 10,25 | 5,50 | 4,00 | 2,00 | Polystyrene | 5500 |
| size | 1440 | 2,75 | 3,75 | 12,00 | 8,00 | 0,35 | 0,10 | 4,65 | 1,50 | 1,75 | 10,25 | 5,50 | 4,00 | 2,00 | Polystyrene | 2000 |
| " | 1562 | 2,70 | 7,15 | 16,00 | 8,00 | 0,35 | 0,10 | 6,80 | 1,50 | 1,75 | 14,25 | 7,50 | 4,00 | 2,00 | Polystyrene | 1200 |
| | 1670 | 2,20 | 4,70 | 16,00 | 8,00 | 0,40 | 0,10 | 7,60 | 1,50 | 1,75 | 14,25 | 7,50 | 4,00 | 2,00 | Polystyrene | 1000 |
| | 1613 | 2,75 | 7,25 | 24,00 | 16,00 | 0,50 | 0,10 | 13,90 | 1,50 | 1,75 | 22,25 | 11,50 | 4,00 | 2,00 | Polystyrene | 200 |
| | 1730 | 2,30 | 3,30 | 12,00 | 8,00 | 0,35 | 0,10 | 3,75 | 1,50 | 1,75 | 10,25 | 5,50 | 4,00 | 2,00 | Polystyrene | 2500 |
| | 1735 | 2,20 | 3,20 | 12,00 | 8,00 | 0,35 | 0,10 | 4,60 | 1,50 | 1,75 | 10,25 | 5,50 | 4,00 | 2,00 | Polystyrene | 2000 |
| | 2140 | 3,20 | 5,20 | 12,00 | 8,00 | 0,40 | 0,10 | 4,80 | 1,50 | 1,75 | 10,25 | 5,50 | 4,00 | 2,00 | Polystyrene | 2000 |
| | 2240 | 2,10 | 6,10 | 16,00 | 8,00 | 0,40 | 0,10 | 4,60 | 1,50 | 1,75 | 14,25 | 7,50 | 4,00 | 2,00 | Polystyrene | 1800 |

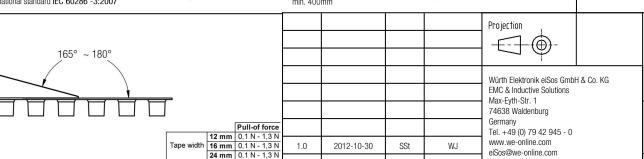






| | | Α | В | С | D | N | W1 | W2 | W3 | W3 |
|------------|-------|--------|------|-------|-------|--------|-------|-------|-------|-------|
| tolerance | | ± 2,0 | min. | ± 0,8 | min. | min. | + 1,5 | max. | min. | max. |
| | | 330,00 | | | | | | | | |
| Tape width | 16 mm | 330,00 | 1,50 | 13,00 | 20,20 | 100,00 | 16,40 | 22,40 | 15,90 | 19,40 |
| | 24 mm | 330,00 | 1,50 | 13,00 | 20,20 | 100,00 | 24,40 | 30,40 | 23,90 | 27,40 |





DATE

Order.- No.

Order.- No.

Order.- No.

Order.- No.

Order.- No.

A4

Size: 1730

331171302030

DESCRIPTION

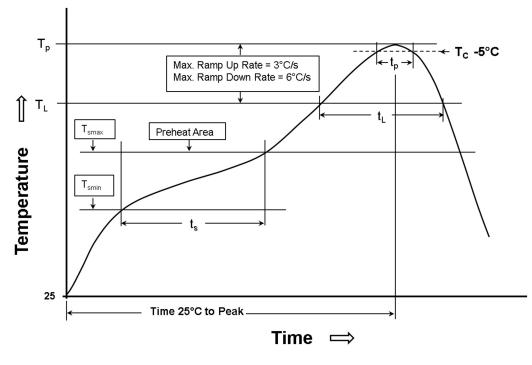
CHECKED

BY

H Soldering Specifications:



H1: Classification Reflow Profile for SMT components:



H2: Classification Reflow Profiles

| Profile Feature | Pb-Free Assembly | |
|---|------------------|--|
| Preheat | | |
| - Temperature Min (T _{smin}) | 150°C | |
| - Temperature Max (T _{smax}) | 200°C | |
| - Time (t _s) from (T _{smin} to T _{smax}) | 60-180 seconds | |
| Ramp-up rate (T _L to T _P) | 3°C/ second max. | |
| Liquidous temperature (T ₁) | 217°C | |
| Time (t_L) maintained above T_L | 60-150 seconds | |
| Peak package body temperature (Tp) | See Table H3 | |
| Time within 5°C of actual peak temperature (tp) | 20-30 seconds | |
| Ramp-down rate (T _P to T _L) | 6°C/ second max. | |
| Time 25°C to peak temperature | 8 minutes max. | |

refer to IPC/JEDEC J-STD-020D

H3: Package Classification Reflow Temperature

| | Package Thickness | Volume mm³ <350 | Volume mm³ 350 - 2000 | Volume mm³ >2000 |
|------------------|-------------------|--------------------|--------------------------|---------------------|
| PB-Free Assembly | < 1.6 mm | 260°C | 260°C | 260°C |
| PB-Free Assembly | 1.6 - 2.5 mm | 260°C | 250°C | 245°C |
| PB-Free Assembly | ≥ 2.5 mm | 250°C | 245°C | 245°C |

refer to IPC/JEDEC J-STD-020D

| | | | | Projection ———————————————————————————————————— | WE-SECF SMD EMI Contact Finger |
|------------|--------------------|-----------|---------------|--|---|
| | | | | Würth Elektronik eiSos GmbH & Co. KG EMC & Inductive Solutions Max-Eyth-Str. 1 | |
| 10 | 2010 10 00 | 001 | | 74638 Waldenburg Germany Tel. +49 (0) 79 42 945 - 0 www.we-online.com | Order No. SIZE 331171302030 ORDER LIANT ROHS&REACH WORTH ELEKTRONIK A4 |
| 1.0 REV | 2012-10-30 DATE | SSt BY | WJ CHECKED | eiSos@we-online.com | Size: 1730 |

I Cautions and Warnings:

The following conditions apply to all goods within the product series of WE-SECF of Würth Elektronik eiSos GmbH & Co. KG:

General:

All recommendations according to the general technical specifications of the data sheet have to be complied with.

The responsibility for the applicability of customer specific products and use in a particular customer design is always within the authority of the customer. All technical specifications for standard products do also apply for customer specific products.

Product specific:

Follow all instructions mentioned in the datasheet, especially:

- •The solder profile has to be complied with according to the technical reflow soldering specification, otherwise no warranty will be sustained.
- To avoid contact finger misplacement and the coming off the soldering joints use maximum adjusted force at the Pick- and Place machine that does not exceed the recommended compression rate (of the contact fingers).
- •The soldering joints must be kept clean, dry and grease free. The contact finger should be placed onto the solder pad of the printed circuit board in a way that no tin- solder is able to come into the undermost or the first elastic bending of the contact fingers so that the bending will not be affected.
- •The contact finger shall not exceed the recommended compression rate. If recommended compression rate is exceeded there is a risk that the spring will not be able to push back into the initial state.
- •Do not bend the contact finger into the opposite position, as the material will overstretch and possibly break.
- Violation of the technical product specifications will result in the loss of warranty.



| | | | | Projection , | DESCRIPTION | |
|-----|------------|-----|---------|--|--------------------------------------|---|
| | | | | | WE-SECF SMD EMI Contact Finger | |
| | | | | Würth Elektronik eiSos GmbH & Co. Kl EMC & Inductive Solutions | | |
| | | | | Max-Eyth-Str. 1 74638 Waldenburg Germany | Order No. COMPLIANT SIZ ROHS&REACH | E |
| 1.0 | 2012-10-30 | SSt | WJ | Tel. +49 (0) 79 42 945 - 0 www.we-online.com eiSos@we-online.com | 331171302030 WÜRTH ELEKTRONIK | - |
| REV | DATE | BY | CHECKED | eloos@we-offilite.com | Size: 1730 | |

J Important Notes:

The following conditions apply to all goods within the product range of Würth Elektronik eiSos GmbH & Co. KG:

1. General Customer Responsibility

Some goods within the product range of Würth Elektronik eiSos GmbH & Co. KG contain statements regarding general suitability for certain application areas. These statements about suitability are based on our knowledge and experience of typical requirements concerning the areas, serve as general guidance and cannot be estimated as binding statements about the suitability for a customer application. The responsibility for the applicability and use in a particular customer design is always solely within the authority of the customer. Due to this fact it is up to the customer to evaluate, where appropriate to investigate and decide whether the device with the specific product characteristics described in the product specification is valid and suitable for the respective customer application or not.

2. Customer Responsibility related to Specific, in particular Safety-Relevant Applications

It has to be clearly pointed out that the possibility of a malfunction of electronic components or failure before the end of the usual lifetime cannot be completely eliminated in the current state of the art, even if the products are operated within the range of the specifications.

In certain customer applications requiring a very high level of safety and especially in customer applications in which the malfunction or failure of an electronic component could endanger human life or health it must be ensured by most advanced technological aid of suitable design of the customer application that no injury or damage is caused to third parties in the event of malfunction or failure of an electronic component.

3. Best Care and Attention

Any product-specific notes, cautions and warnings must be strictly observed. Any disregard will result in the loss of warranty.

4. Customer Support for Product Specifications

Some products within the product range may contain substances which are subject to restrictions in certain jurisdictions in order to serve specific technical requirements. Necessary information is available on request. In this case the field sales engineer or the internal sales person in charge should be contacted who will be happy to support in this matter.

5. Product R&D

Due to constant product improvement product specifications may change from time to time. As a standard reporting procedure of the Product Change Notification (PCN) according to the JEDEC-Standard inform about minor and major changes. In case of further queries regarding the PCN, the field sales engineer or the internal sales person in charge should be contacted. The basic responsibility of the customer as per Section 1 and 2 remains unaffected.



6. Product Life Cycle

Due to technical progress and economical evaluation we also reserve the right to discontinue production and delivery of products. As a standard reporting procedure of the Product Termination Notification (PTN) according to the JEDEC-Standard we will inform at an early stage about inevitable product discontinuance. According to this we cannot guarantee that all products within our product range will always be available. Therefore it needs to be verified with the field sales engineer or the internal sales person in charge about the current product availability expectancy before or when the product for application design-in disposal is considered.

The approach named above does not apply in the case of individual agreements deviating from the foregoing for customer-specific products.

7. Property Rights

All the rights for contractual products produced by Würth Elektronik eiSos GmbH & Co. KG on the basis of ideas, development contracts as well as models or templates that are subject to copyright, patent or commercial protection supplied to the customer will remain with Würth Elektronik eiSos GmbH & Co. KG.

8. General Terms and Conditions

Unless otherwise agreed in individual contracts, all orders are subject to the current version of the "General Terms and Conditions of Würth Elektronik eiSos Group", last version available at www.we-online.com.

| | | | | Projection | | DESCRIPTION | | |
|-----|------------|-----|---------|--|--------|-----------------|-------------------------|------|
| | | | | | | WE-SECF SMD EM | I Contact Finger | |
| | | | | Würth Elektronik eiSos GmbH & Co | Co. KG | WE OLD! OND LIN | · Contact i ingoi | |
| | | | | Max-Eyth-Str. 1 74638 Waldenburg Germany Tel. +49 (0) 79 42 945 - 0 | | Order No. | COMPLIANT ROHS&REACH | SIZE |
| 1.0 | 2012-10-30 | SSt | WJ | www.we-online.com eiSos@we-online.com | | 331171302030 | WÜRTH ELEKTRONIK | A4 |
| REV | DATE | BY | CHECKED | GIOOS WE-OHIRIE.COM | | Size: 1730 | | |