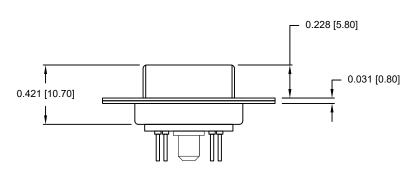


DESCRIPTION: POWER / SIGNAL - VERTICAL - FEMALE - MACHINED



SEE SHEET 2 FOR CONTACT DIMENSION DETAILS

ROHS COMPLIANT



THESE DRAWINGS AND SPECIFICATIONS ARE THE PROPERTY OF NorComp AND SHALL NOT BASIS FOR THE MANUFACTURE OR SALE OF APPARATUS WITHOUT WRITTEN PERMISSION.

DRAWN: M. SIGMON DATE: 07/18/2013

SPECIFICATIONS:

ELECTRICAL:

INSULATION RESISTANCE: DIELECTRIC WITHSTANDING VOLTAGE:

WORKING VOLTAGE:

250V

5 AMPS

1000 VAC FOR 1 MIN

5 GOhms MIN.

OPERATING TEMPERATURE: -55°C TO +125°C POWER CONTACT RESISTANCE: 2.0 mOhms MAX. SIGNAL CONTACT RESISTANCE: 10 mOhms MAX. POWER CONTACT AMPERAGE: SEE P/N KEY

MECHANICAL:

CONTACT INSERTION FORCE: 4.5 Kg MAX. CONTACT SEPARATION FORCE: 0.3 Kg MIN.

MATERIALS:

CONTACTS: COPPER ALLOY, GOLD FLASH

INSULATOR:

SIGNAL CONTACT AMPERAGE:

PBT UL94V-0 RATED 230°C PROCESS TEMP.

SHELL: HARDWARE:

NICKEL PLATED STEEL **NICKEL PLATED BRASS**

681M5W1203LYYY

0 = 40 AMP POWER // STANDARD PCB TAILS 1 = 40 AMP POWER // 2.22mm PCB TAILS

2 = 20 AMP POWER // STANDARD PCB TAILS

0 = NO HARDWARE

1 = 0.098" CN PCB SIDE

2 = 0.236" CN PCB SIDE 3 = 0.236" CN MATING SIDE

4 = 0.237" BOARDLOCK PCB SIDE

5 = 0.224" BOARDLOCK PCB SIDE

1 = GOLD FLASH -

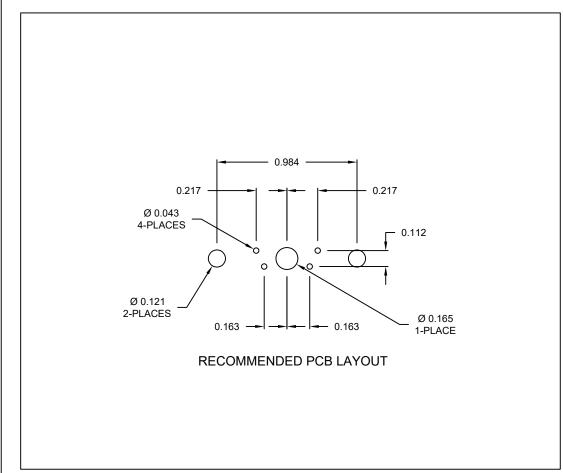
DO NOT SCALE FROM DRAWING UNITS = inches [mm]

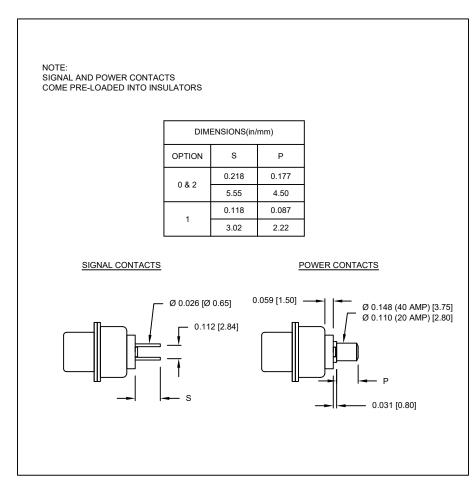


SCALE: SHEET OF NTS 1 3 DWG NO. 681M5W1203LYYY

REV

DESCRIPTION: POWER / SIGNAL - VERTICAL - FEMALE - MACHINED





ROHS COMPLIANT



THESE DRAWINGS AND SPECIFICATIONS ARE THE PROPERTY OF NorComp AND SHALL NOT APPARATUS WITHOUT WRITTEN PERMISSION. DRAWN:

DATE:

M. SIGMON 07/18/2013

UNITS = inches [mm]

DO NOT SCALE FROM DRAWING

NorComp

SCALE: SHEET 2 NTS 3

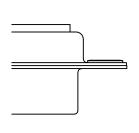
DWG NO. 681M5W1203LYYY REV

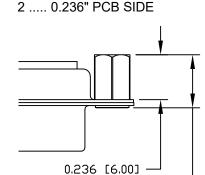
ALL CLINCH-NUTS ARE 4-40 INTERNAL THREADS

TOLERANCE:

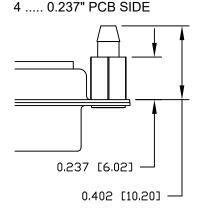
ALL DIMENSIONS ARE ±0.010

0 NO HARDWARE

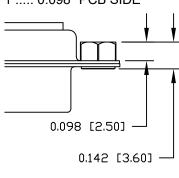


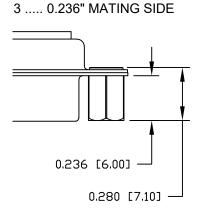


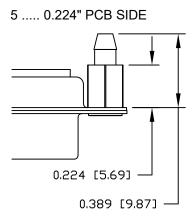
0.280 [7.10]



1 0.098" PCB SIDE







RoHS COMPLIANT



THESE DRAWINGS AND SPECIFICATIONS ARE THE PROPERTY OF NorComp AND SHALL NOT BE REPRODUCED, COPIED OR USED AS THE BASIS FOR THE MANUFACTURE OR SALE OF APPARATUS WITHOUT WRITTEN PERMISSION.

DRAWN:

M. SIGMON

DATE: 07/18/2013

NorComp

UNITS = inches [mm]

DO NOT SGALE FROM DRAWING

SCALE: SHEET OF REV

NTS 3 3 4

DWG NO. 681M5W1203LYYY